2023 Annual WATER QUALITY REPORT

Walnut Grove PWS ID:3301942

QUALITY. ONE MORE WAY WE KEEP LIFE FLOWING.



WE KEEP LIFE FLOWING®

What is a **Consumer Confidence Report (CCR)**

Once again, we proudly present our Annual Water Quality Report, also referred to as a Consumer Confidence Report (CCR). CCRs let consumers know what contaminants, if any, were detected in their drinking water as well as related potential health effects. CCRs also include details about where your water comes from and how it is treated. Additionally, they educate customers on what it takes to deliver safe drinking water and highlight the need to protect drinking water sources.

We are committed to delivering high quality drinking water service. To that end, we remain vigilant in meeting the challenges of source water protection, water conservation, environmental compliance, sustainability and community education while continuing to serve the needs of all our water users.

This report contains important information about your drinking water. Translate it, or speak with someone who understands it at 1-800-685-8660.

Este informe contiene información muy importante sobre su agua potable. Tradúzcalo o hable con alguien que lo entienda bien al 1-800-685-8660.

Ntawm no yog ib co lus qhia tseem ceeb heev txog koj cov dej seb huv npaum li cas. Yog tias koj xav tau kev pab txhais cov lus qhia no, thov hu rau peb ntawm 1-800-685-8660.

這是關於您的水質的十分重要的資訊。如果您需要幫助翻譯此資訊 請致電 1-800-685-8660與我們聯繫。

आपके पानी की गुणवत्ता के बारे में यह बहुत महत्वपूर्ण सूचना है। यदि इस सूचना के अनुवाद के लिए आपको सहायता की जरूरत हो, तो कृपया **1-800-685-8660** र हमें काल करें।

Это очень важная информация о качестве Вашей воды. Если Вам требуется перевод этой информации, позвоните нам по телефону 1-800-685-8660.

Ito ay isang napakahalagang impormasyon tungkol sa kalidad ng iyong tubig. Kung iyong kailangan ng tulong sa pagsalin ng impormasyon na ito, mangyaring tumawag sa amin sa 1-800-685-8660.

Đây là thông tin rất quan trọng về chất lượng nước của quý vị. Nếu quý vị cần thông dịch thông tin này, xin gọi chúng tôi theo số 1-800-685-8660.

TABLE OF CONTENTS

What is a Consumer Confidence Report	2
A message from our President	3
Mark of Excellence	4
About Your Drinking Water Supply	5
What are the Sources of Contaminants?	6
Protecting Your Drinking Water Supply	7
About Lead	8
Important Information About Your Water Sodium pH Cryptosporidium Nitrates PFOA/PFAS 	9-10
Water Quality Results	11
Definitions of Terms Used in Document	12
Water Quality Results: Detailed Charts	13-26
Tested for, But Not Detected	27
Every Drop Counts	28
About Us	29
Contact Us	30

A message from West Virginia American Water's President

A Message from the President



At West Virginia American Water, our primary goal is delivering clean, safe and reliable water and wastewater services to our customers. That's why we work diligently to protect our water supplies and provide our communities with drinking water that meets and often surpasses drinking water standards. Additionally, we've invested millions of dollars into technology and equipment to test and monitor our drinking water supplies.

I am pleased to once again share with you that the quality of your drinking water has received another excellent report. As you read through the information in your annual water report, you will see that we continue to supply the highest quality drinking water to help keep your life flowing.

Last year, we invested over \$88 million to upgrade our water treatment and pipeline systems across West Virginia. This investment allowed us to improve water quality, water pressure and service reliability for our customers. These investments included the replacement of aging water lines and valves, upgrades to our water treatment processes to comply with water quality standards, and much more.

Robert Burton

President, West Virginia American Water I am also delighted to remind customers that all seven of our surface water treatment plants have been nationally recognized with prestigious Directors Awards from the American Water Works Association and U.S. EPA's Partnership for Safe Water program. This program recognizes water systems that surpass federal and state drinking water standards. All of our surface water plants have achieved this award for many years – some as many as 20 consecutive years – and are the only water treatment plants in West Virginia to do so.

West Virginia American Water remains committed to providing our customers with high quality drinking water. We have been recognized nationally for advanced technology and detection methods that are paving the way for source water protection across the country. Additionally, our Kanawha Valley and Huntington treatment plants are part of the ORSANCO Organics Detection System monitoring network, providing source water monitoring data that is vital for detecting trends and understanding source water conditions.

We hope our commitment to you and our passion for water is evident in this report detailing the source and quality of your drinking water over the last year. It is our honor to help keep your life flowing – today, tomorrow and for future generations.

Proud to be your local water service provider,


Robert Burton West Virginia American Water

This report contains important information about your drinking water. Translate it or speak with someone who understands it at 1-800-685-8660, Monday-Friday, 7 a.m. to 7 p.m.



ATTENTION: Landlords and Apartment Owners

Please share a copy of this notice with your tenants. It includes important information about their drinking water quality.



EVERY STEP OF THE WAY.

Our team monitors and tests your water at multiple points throughout our process of drawing it from its source, treating it to meet drinking water standards, and distributing it through our pipeline systems. In fact, American Water performs over one million tests annually for about 100 regulated contaminants, nationwide.



EXPERTISE. RECOGNIZED AT THE HIGHEST LEVEL.

American Water is an expert in water quality testing, compliance and treatment and has established industry-leading water testing facilities. Our dedicated team of scientists and researchers are committed to finding solutions for water quality challenges and implementing new technologies. American Water is recognized as an industry leader in water quality and works cooperatively with the EPA so that drinking water standards and new regulations produce benefits for customers and public water suppliers. American Water has earned awards from the EPA's Partnership for Safe Water as well as awards for superior water quality from state regulators, industry organizations, individual communities, and government and environmental agencies.



WATER QUALITY. DOWN TO A SCIENCE.

Our team also has access to American Water's Central Laboratory in Belleville, Illinois, which conducts sophisticated drinking water testing and analysis. American Water scientists refine testing procedures, innovate new methods, and set new standards for detecting potentially new contaminants—even before regulations are in place.



MAINTAINING QUALITY FOR FUTURE GENERATIONS.

Mark of **Excellence**

About Your Drinking Water Supply

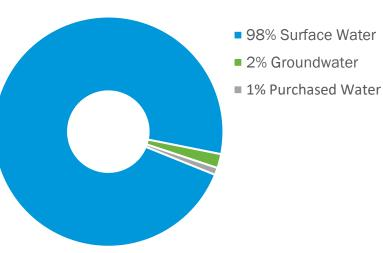


WHERE YOUR WATER COMES FROM

The raw drinking water supply is ground water from Walnut Grove Communities – Bardane Well #11 and #12. Meadowbrook Well #8, #9 and #10. Shenandoah Junction Well #14, #15 and #16. Ambrose Well #7. Woodland Well #17 and #18. Fox Glenn Well #19, #20. Walnut Grove Well #1. Burr Well #13A Ground Water Source of Aquifer-Ordovician & Cambrian. The Soil type is Limestone–Dolomite. Learn more about local waterways at https://mywaterway.epa.gov/.

This brochure is a snapshot of the quality of the water that we provided last year. Included are the details about where your water comes from, what it contains, and how it compares to Environmental Protection Agency (EPA) and state standards. We are committed to providing you with information because informed customers are our best allies. If you have any questions or comments, please call Dawn Shoemaker at 304-353-6306.

SOURCE OF SUPPLY FOR WEST VIRGINIA AMERICAN WATER SYSTEMS





QUICK FACTS ABOUT THE WALNUT GROVE UTILITIES SYSTEM

Communities served: Walnut Grove Communities

Water source:

Wells are a Ground Water Source of Aquifer- Ordovician & Cambrian. The Soil type is Limestone-Dolomite.

Average amount of water supplied to customers on a daily basis: 898,850 gallons per day

Disinfection treatment:

Groundwater supplies are disinfected with chlorine at 1 of 8 different treatment facilities to maintain water quality in the distribution system.



SPECIAL HEALTH INFORMATION

Some people may be more vulnerable to contaminants in drinking water than the general population. Immuno-compromised persons such as persons with cancer undergoing chemotherapy, persons who have undergone organ transplants, people with HIV/AIDS or other immune system disorders, some elderly, and infants can be particularly at risk from infections. These people should seek advice about drinking water from their health care providers. EPA/Centers for Disease Control and Prevention (CDC) guidelines on appropriate means to lessen the risk of infection by Cryptosporidium and other microbial contaminants are available from the Safe Drinking Water Hotline (800-426-4791).

What are the **Sources of Contaminants**?

To provide tap water that is safe to drink, EPA prescribes regulations which limit the amount of certain contaminants in water provided by public water systems. U.S. Food and Drug Administration (FDA) regulations establish limits for contaminants in bottled water which must provide the same protection for public health.

Drinking water, including bottled water, may reasonably be expected to contain at least small amounts of some contaminants. The presence of contaminants does not necessarily indicate that water poses a health risk. More information about contaminants and potential health effects can be obtained by calling the Environmental Protection Agency's Safe Drinking Water Hotline (800-426-4791).

The sources of drinking water (both tap water and bottled water) include rivers, lakes, streams, ponds, reservoirs, springs, aquifers and/or groundwater. As water travels over the surface of the land or through the ground, it dissolves naturally-occurring minerals and, in some cases, radioactive material, and can pick up substances resulting from the presence of animals or from human activity.

CONTAMINANTS THAT MAY BE PRESENT IN SOURCE WATER INCLUDE:

Microbial Contaminants	such as viruses and bacteria, which may come from sewage treatment plants, septic systems, agricultural livestock operations, and wildlife.
Inorganic Contaminants	such as salts and metals, which can be naturally-occurring or result from urban stormwater runoff, industrial or domestic wastewater discharges, oil and gas production, mining, or farming.
Pesticides and Herbicides	which may come from a variety of sources, such as agriculture, urban storm water runoff, and residential uses.
Organic Chemical Contaminants	including synthetic and volatile organic chemicals, which are by-products of industrial processes and petroleum production, and can also come from gas stations, urban stormwater runoff, and septic systems.
Radioactive Contaminants	which can be naturally occurring or be the result of oil and gas production and mining activities.



Protecting Your Drinking Water Supply

Protecting drinking water at its source is an important part of the process to treat and deliver high quality water. It takes a community effort to protect our shared water resources. This includes utilities, businesses, residents, government agencies and organizations. Everyone who lives, works, and plays in the area has a role and stake in clean water supplies.

WHAT CAN YOU DO?

Quality drinking water starts upstream. Everyone can help maintain and improve drinking water supplies through the following actions:

- Properly dispose of pharmaceuticals, household chemicals, oils and paints.
 Materials can impact water ways if poured down the drain, flushed down the toilet, or dumped on the ground.
- Check for leaks from automobiles and heating fuel tanks. Clean up any spills using an absorbent material like cat litter. Sweep up the material and put it in a sealed bag in the trash.
- Clean up after your pets and limit the use of fertilizers and pesticides.
- Take part in watershed activities.

Report any spills, illegal dumping or suspicious activity to the West Virginia DEP Spill Line at 1-800-642-3074.

FOR MORE INFORMATION

To learn more about your water supply and local activities, visit us online at westvirginiaamwater.com or contact our Source Water Protection Program Manager, Erica Pauken, at erica.pauken@amwater.com.

WHAT ARE WE DOING?

Our priority is to provide reliable, quality drinking water service for customers. The source of supply is an important part of that mission. We work to understand and reduce potential risks to your drinking water supply. We have developed a Source Water Protection Plan for each West Virginia American Water system, and those plans are publicly available at westvirginiaamwater.com. These plans proactively identify and address potential threats to drinking water supplies. Stakeholder involvement is an important part of the program, and we partner with external stakeholders to host regular meetings to review progress on the plans. We also welcome input on the plan or local water supplies through our online feedback form.

Here are a few of the efforts underway to protect our shared water resources:



Community Involvement: We have a proactive public outreach program to help spread the word and get people involved. This includes school education, contests, and other community activities.



Environmental Grant Program: Each year, we fund projects that improve water resources in our local communities.

Protect Our Watersheds Art Contest:



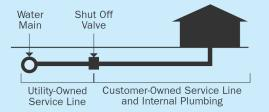
Open to fourth, fifth and sixth graders, the contest encourages students to use their artistic skills to express the importance of protecting our water resources.



About Lead

If present, elevated levels of lead can cause serious health problems, especially for pregnant women and young children. Lead in drinking water is primarily from materials and components associated with service lines and home plumbing. Your water utility is responsible for providing high quality drinking water, but cannot control the variety of materials used in plumbing components. When your water has been sitting for several hours, you can minimize the potential for lead exposure by flushing your tap for 30 seconds to 2 minutes before using water for drinking or cooking. If you are concerned about lead in your water, you may wish to have your water tested. Information on lead in drinking water, testing methods, and steps you can take to minimize exposure is available from the Safe Drinking Water Hotline or at http://www.epa.gov/safewater/lead.

UTILITY-OWNED VS. CUSTOMER-OWNED PORTION OF THE SERVICE LINE



Please note: This diagram is a generic representation. Variations may apply.

The most common source of lead in tap water is from the customer's plumbing and their service line.

The water mains are not made of lead; however, the water service line that carries the water from the water main in the street to your home could be. Homeowners' service lines may be made of lead, copper, galvanized steel or plastic. You can assess your service line material where it enters your home, typically in your basement, crawl space or garage, near the inlet valve.

MINIMIZING YOUR POTENTIAL EXPOSURE

You cannot see, smell or taste lead, and boiling water will not remove lead. Here are steps you can take to reduce your potential exposure if lead exists in your home plumbing.

CHECK YOUR PLUMBING AND SERVICE LINE

If you live in an older home, consider having a licensed plumber check your plumbing for lead. If your service line is made of lead, and you're planning to replace it, be sure to contact us at 1-800-685-8660.

- C
- **1. Flush your taps.** The longer the water lies dormant in your home's plumbing, the more lead it might contain. If the water in your faucet has gone unused for more than six hours, flush the tap with cold water for 30 seconds to two minutes before drinking or using it to cook. To conserve water, catch the running water and use it to water your plants.
- 2. Use cold water for drinking and cooking. Hot water has the potential to contain more lead than cold water. If hot water is needed for cooking, heat cold water on the stove or in the microwave.
- 3. Routinely remove and clean all faucet aerators.
- **4.** Look for the "Lead Free" label when replacing or installing plumbing fixtures.
- **5.** Follow manufacturer's instructions for replacing water filters in household appliances, such as refrigerators and ice makers, as well as home water treatment units and pitchers. Look for NSF 53 certified filters.

Pb

6. Flush after plumbing changes. Changes to your service line, meter, or interior plumbing may result in sediment, possibly containing lead, in your water supply. Remove the strainers from each faucet and run the water for 3 to 5 minutes.

Important Information About **Drinking Water**

SODIUM

For healthy individuals, the sodium intake from water is not important because a much greater intake of sodium takes place from salt in the diet. However, sodium levels above the recommended upper limit of 250 ppm may be of concern to individuals on a sodium restricted diet. The sodium level of the Walnut Grove Utilities is approximately 61.7ppm.

рΗ

Water in the Walnut Grove Utilities averages 7.2. A pH of 7.0 is considered neutral, neither acidic nor alkaline.

NITRATES

Nitrate in drinking water at levels above 10 ppm is a health risk for infants of less than six months of age. High nitrate levels in drinking water can cause blue baby syndrome. Nitrate levels may rise quickly for short periods of time because of rainfall or agricultural activity. If you are caring for an infant, you should ask advice from your health care provider.

CRYPTOSPORIDIUM

Cryptosporidium is a microbial pathogen found in surface water throughout the U.S. Although filtration removes Cryptosporidium, the most commonly-used filtration methods cannot guarantee 100 percent removal. Our monitoring indicates the presence of these organisms in our source water and/or finished water. Current test methods do not allow us to determine if the organisms are dead or if they are capable of causing disease. Ingestion of Cryptosporidium may cause cryptosporidiosis, an abdominal infection. Symptoms of infection include nausea, diarrhea, and abdominal cramps. Most healthy individuals can overcome the disease within a few weeks. However, immuno-compromised people, infants and small children, and the elderly are at greater risk of developing lifethreatening illness. We encourage immunocompromised individuals to consult their doctor regarding appropriate precautions to take to avoid infection. Cryptosporidium must be ingested to cause disease, and it may be spread through means other than drinking water.



Important Information About **Drinking Water**



PFAS


Per- and polyfluoroalkyl substances (PFAS) are manufactured chemicals used in many household products including nonstick cookware (e.g., Teflon[™]), stain repellants (e.g., Scotchgard[™]), and waterproofing (e.g., GORE-TEX[™]). They are also used in industrial applications such as in firefighting foams and electronics production. There are thousands of PFAS chemicals, and they persist in the environment. Two well-known PFAS chemicals are perfluorooctanoic acid (PFOA) and perfluorooctane sulfonic acid (PFOS). These were phased out of production in the United States and replaced by hexafluoropropylene oxide-dimer acid (commonly known as GenX), perfluorobutane sulfonic acid (PFBS) and others.

West Virginia American Water has performed voluntary sampling to better understand occurrence of certain PFAS in drinking water sources. This sampling allows us to be better prepared as U.S. EPA is currently developing drinking water standards for six PFAS chemicals – PFOA (4 ppt), PFOS (4 ppt) and GenX, PFBS, PFNA, and PFHxS as a group using a Hazard Index of 1. For more information on the proposed PFAS drinking water standards, please visit <u>https://www.epa.gov/pfas</u>. Additionally, in 2023, the Walnut Grove system began testing our drinking water for 29 PFAS chemicals through our participation in the U.S. EPA Unregulated Contaminant Monitoring Rule program, or UCMR. Through the UCMR program, water systems collect data on a group of contaminants that are currently not regulated in drinking water at the federal level. U.S. EPA uses this information when deciding if it needs to create new drinking water limits.

The science and regulation of PFAS and other contaminants is always evolving, and West Virginia American Water strives to be a leader in research and development. PFAS contamination is one of the most rapidly changing areas in the drinking water field. We have invested in our own independent research, as well as engaging with other experts in the field to understand PFAS occurrence in the environment. We are also actively assessing treatment technologies that can effectively remove PFAS from drinking water, because we believe that investment in research is critically important to addressing this issue.

American Water has a history of leading research to understand contaminants that can make their way through the environment. Our dedicated scientists work with leaders in the water community to develop methods to detect, sample, measure and address these contaminants. Because investment in research is critical to address PFAS, American Water actively assesses treatment technologies that can effectively remove PFAS from drinking water.

> Lauren A. Weinrich, Ph.D. Principal Scientist



Water Quality **Results**

WATER QUALITY STATEMENT

We are pleased to report that during calendar year 2023, the results of testing of your drinking water complied with all state and federal drinking water requirements.

For your information, we have compiled a list in the table below showing the testing of your drinking water during 2023. The WV Bureau for Public Health allows us to monitor for some contaminants less than once per year because the concentration of the contaminants does not change frequently. Some of our data, though representative, are more than one year old.

Definition of Terms

Action Level (AL): The concentration of a contaminant, which, if exceeded, triggers treatment or other requirements, that a water system must follow.

Level 1 Assessment: A Level 1 assessment is a study of the water system to identify potential problems and determine (if possible) why total coliform bacteria have been found in our water system.

Level 2 Assessment: A Level 2 assessment is a very detailed study of the water system to identify potential problems and determine (if possible) why an E. coli MCL violation has occurred and/or why total coliform bacteria have been found in our water system on multiple occasions.

LRAA: Locational Running Annual Average

Maximum Contaminant Level (MCL):

The highest level of a contaminant that is allowed in drinking water. MCLs are set as close to the MCLGs as feasible using the best available treatment technology. See also Secondary Maximum Contaminant Level (SMCL).

Maximum Contaminant Level Goal (MCLG): The level of a contaminant in drinking water below which there is no known or expected risk to health. MCLGs allow for a margin of safety.

Maximum Residual Disinfectant Level (MRDL): The highest level of disinfectant allowed in drinking water. There is convincing evidence that addition of a disinfectant is necessary for control of microbial contaminants.

These are terms that may

appear in your report.

Maximum Residual Disinfectant Level **Goal (MRDLG):** The level of a drinking water disinfectant below which there is no known or expected risk to health. MRDLGs do not reflect the benefits of the use of disinfectants to control microbial contaminants.

MFL: Million fibers per liter.

micromhos per centimeter (µmhos/ cm): A measure of electrical

conductance.

NA: Not applicable

ND: Not detected

Nephelometric Turbidity Units (NTU):

Measurement of the clarity, or turbidity, of the water.

pH: A measurement of acidity, 7.0 being neutral.

picocuries per liter (pCi/L):

Measurement of the natural rate of disintegration of radioactive contaminants in water (also beta particles).

parts per billion (ppb): One part substance per billion parts water, or micrograms per liter.

parts per million (ppm): One part substance per million parts water, or milligrams per liter.

parts per trillion (ppt): One part substance per trillion parts water, or nanograms per liter.

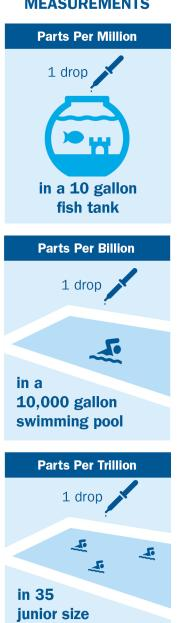
Secondary Maximum Contaminant Level (SMCL): Secondary MCLs are set to protect the odor, taste, and appearance of drinking water.

TON: Threshold Odor Number

Treatment Technique (TT): A required process intended to reduce the level of a contaminant in drinking water.

%: Percent

MEASUREMENTS



Olympic pools

Water Quality **Results**

West Virginia American Water conducts extensive monitoring to determine if your water meets all water quality standards. The detections of our monitoring are reported in the following tables. While most monitoring was conducted in 2023, certain substances are monitored less than once per year because the levels do not change frequently. For help with interpreting the tables below, see the "Definition of Terms" on the previous page. Some unregulated substances are measured, but maximum contaminant levels have not been established by the government. These contaminants are shown for your information.

NOTE: Regulated contaminants not listed in this table were not found in the treated water supply.

	LEAD AND COPPER MONITORING PROGRAM - At least 40 tap water samples collected at customers' taps every 6 months.												
Substance (with units)	Year Sampled	Compliance Achieved	MCLG	Action Level (AL)	90 th Percentile	No. of Premises Sampled	Premises Above Action Level	Typical Source					
Lead (ppb)	2023	Yes	0	15	<5	40	1	Corrosion of household plumbing systems.					
Copper (ppm)	2023	Yes	1.3	1.3	0.18	40	1	Corrosion of household plumbing systems.					

REVISED TOTAL COLIFORM RULE - At least 10 samples collected each month in the distribution system

Substance (with units)	Year Sampled	Compliance Achieved	MCLG	MCL	Highest Percentage <mark>OR</mark> Highest No. of Samples	Typical Source
Total Coliform ¹	2023	Yes	0	*TT = Less than 5% OR TT = No more than 1 positive monthly sample	0%	Naturally present in the environment.
E. Coli ²	2023	Yes	0	TT = No confirmed samples	0	Human and animal fecal waste.

NOTE: Coliforms are bacteria that are naturally present in the environment and are used as an indicator of the general bacteriological quality of the water. We are reporting the highest percentage of positive samples / highest number of positive samples in any month.

¹ The Treatment Technique for Total Coliforms requires that if the maximum percentage OR number of total coliform positive samples are exceeded, a system assessment must be conducted, any sanitary defects identified, and corrective actions completed. Additional Level 1 Assessments or Level 2 Assessments are required depending on the circumstances. ² The Treatment Technique for E. Coli requires that for any routine sample that is positive for total coliform where either the original sample or one of the repeat check samples is also positive for E. Coli, a Level 2 Assessment must be conducted, any sanitary defects identified, and corrective actions completed.

³ The E. Coli MCL is exceeded if routine and repeat samples are total coliform-positive and either is E. coli-positive, or the system fails to take repeat samples following an E. coli-positive routine sample, or the system fails to analyze total coliform-positive repeat samples for E. coli.

			DISINFECTAN	S - Collected in the D	istribution System a	and at the Trea	tment Plant
Substance (with units)	Year Sampled	Compliance Achieved	MCLG	MCL	Lowest Compliance Result	Range Detected	Typical Source
Chlorine (ppm) (Distribution System)	2023	Yes	MRDLG = 4	4.0	1.4	1.4 to 3.2	Water additive used to control microbes.
Substance (with units)	Year Sampled	Compliance Achieved	MCLG	MCL	Highest Compliance Result	Range Detected	Typical Source
Chlorine (ppm) (Walnut Grove Treatment Plant)	2023	Yes	NMRDLG = 4	4.0	3.9	0.5 to 3.9	Water additive used to control microbes.
Chlorine (ppm) (Ambrose Treatment Plant)	2023	Yes	NMRDLG = 4	4.0	3.6	1.1 to 3.6	Water additive used to control microbes.
Chlorine (ppm) (Meadowbrook Treatment plant)	2023	Yes	NMRDLG = 4	4.0	3.0	0.4 to 3.0	Water additive used to control microbes.
Chlorine (ppm) (Bardane Treatment Plant)	2023	Yes	NMRDLG = 4	4.0	3.8	0.8 to 3.8	Water additive used to control microbes.
Chlorine (ppm) (Burr Treatment Plant)	2023	Yes	NMRDLG = 4	4.0	2.6	0.7 to 2.6	Water additive used to control microbes.
Chlorine (ppm) (Shenandoah Treatment Plant)	2023	Yes	NMRDLG = 4	4.0	3.0	0.9 to 3.0	Water additive used to control microbes.
Chlorine (ppm) (Woodland Treatment Plant)	2023	Yes	NMRDLG = 4	4.0	3.5	1.1 to 3.5	Water additive used to control microbes.
Chlorine (ppm) (Border Treatment Plant)	2023	Yes	NMRDLG = 4	4.0	3.1	0.4 to 3.1	Water additive used to control microbes.

1 - Data represents the lowest monthly average of chlorine residuals measured throughout our distribution system.2 - Data represents the highest residual entering the distribution system from our ground water treatment plant.

	DISINFECTION BYPRODUCTS - Collected in the Distribution System												
Substance (with units)	Sample Point	Year Sampled	Compliance Achieved	MCLG	MCL	Highest Compliance Result	Range Detected	Typical Source					
Total Trihalomethanes (TTHMs) (ppb)	103 Shenandoah Junction	2023	Yes	NA	80	64.9	10.35 to 64.9	By-product of drinking water disinfection.					
Total Trihalomethanes (TTHMs) (ppb)	408 Alstadts Hill Road	2023	Yes	NA	80	44.3	24.0 to 44.3	By-product of drinking water disinfection.					

NOTE: Compliance is based on the running annual average at each location. The Highest Compliance Result reflects the highest average at any location and the Range Detected reflects all samples from this year used to calculate the running annual average.

	DISINFECTION BYPRODUCTS - Collected in the Distribution System												
Substance (with units)	Sample Point	Year Sampled	Compliance Achieved	MCLG	MCL	Highest Compliance Result	Range Detected	Typical Source					
Haloacetic Acids (HAAs) (ppb)	103 Shenandoah Junction	2023	Yes	NA	60	14.2	6.8 to 14.2	By-product of drinking water disinfection.					
Haloacetic Acids (HAAs) (ppb)	408 Alstadts Hill Road	2023	Yes	NA	60	11.9	8.4 to 11.9	By-product of drinking water disinfection.					

NOTE: Compliance is based on the running annual average at each location. The Highest Compliance Result reflects the highest average at any location and the Range Detected reflects all samples from this year used to calculate the running annual average.

<u> </u>	

	TURBIDITY - Collected at the Burr - Treatment Plant											
Substance (with units)	Year Sampled	Compliance Achieved	MCLG	MCL	Highest Compliance Result	Range Detected	Typical Source					
	2023	Yes	NA	TT: Results > 1.0 NTU	0.03	0.0 to 0.03	Soil runoff.					
Turbidity (NTU)	2023	Yes	NA	TT: At least 95% of samples <0.3 NTU	100%	NA	Soil runoff.					

	TREATMENT BYPRODUCTS PRECURSOR REMOVAL - Collected at the Burr - Treatment Plant											
Substanc (with unit			MCLG	MCL	Range of % Removal Required	Range of % Removal Achieved	Number of Quarters Out of Compliance	Typical Source				
Total Orga Carbon (TC	-2012 -	Yes	NA	Π	82% to 124%	99% to 100%	0	Naturally present in the environment.				

			REGULATE	D SUBSTANCE - Collec	ted at the Walnut O	arove - Treatm	ent Plant
Substance (with units)	MCIG		MCL	Highest Compliance Result	Range Detected	Typical Source	
Barium (ppm)	2023	Yes	2.0	2.0	0.52	NA	Discharge of drilling wastes; discharge from metal refineries; erosion of natural deposits.
Nitrite (ppm)	2023	Yes	1.0	1.0	<0.2	NA	Runoff from fertilizer use; industrial or domestic wastewater discharges; erosion of natural deposits.
Nitrate (ppm)	2023	Yes	10	10	6.30	ND to 6.30	Runoff from fertilizer use; industrial or domestic wastewater discharges; erosion of natural deposits.
Gross Alpha (pCi/L)	2023	Yes	0	15	4.95	ND to 4.95	Radioactive decay of natural deposits
Radium – 228 (pCi/L)	2023	Yes	0	5	1.92	ND to 1.92	Radioactive decay of natural deposits

	REGULATED SUBSTANCE - Collected at the Ambrose - Treatment Plant											
Substance (with units)	Year Sampled	Compliance Achieved	MCLG	MCL	Highest Compliance Result	Range Detected	Typical Source					
Barium (ppm)	2023	Yes	2.0	2.0	0.61	NA	Discharge of drilling wastes; discharge from metal refineries; erosion of natural deposits.					
Nitrite (ppm)	2023	Yes	1.0	1.0	<0.20	NA	Runoff from fertilizer use; industrial or domestic wastewater discharges; erosion of natural deposits.					
Nitrate (ppm)	2023	Yes	10	10	4.97	ND to 4.97	Runoff from fertilizer use; industrial or domestic wastewater discharges; erosion of natural deposits.					
Gross Alpha (pCi/L)	2023	Yes	0	15	4.53	ND to 4.53	Radioactive decay of natural deposits					
Radium - 228 (pCi/L)	2023	Yes	0	5	1.16	ND to 1.16	Radioactive decay of natural deposits					

	REGULATED SUBSTANCE - Collected at the Meadowbrook - Treatment Plant										
Substance (with units)	Year Sampled	Compliance Achieved	MCLG	MCL	Highest Compliance Result	Range Detected	Typical Source				
Barium (ppm)	2023	Yes	2.0	2.0	0.170	NA	Discharge of drilling wastes; discharge from metal refineries; erosion of natural deposits.				
Nitrite (ppm)	2023	Yes	1.0	1.0	<0.20	NA	Runoff from fertilizer use; industrial or domestic wastewater discharges; erosion of natural deposits.				
Nitrate (ppm)	2023	Yes	10	10	4.56	ND to 4.56	Runoff from fertilizer use; industrial or domestic wastewater discharges; erosion of natural deposits.				
Gross Alpha (pCi/L)	2023	Yes	0	15	<3.00	NA	Radioactive decay of natural deposits				
Radium – 228 (pCi/L)	2023	Yes	0	5	<1.00	NA	Radioactive decay of natural deposits				

	REGULATED SUBSTANCE - Collected at the Bardane – Treatment Plant											
Substance (with units)	Year Sampled	Compliance Achieved	MCLG	MCL	Highest Compliance Result	Range Detected	Typical Source					
Barium (ppm)	2023	Yes	2.0	2.0	0.51	NA	Discharge of drilling wastes; discharge from metal refineries; erosion of natural deposits.					
Nitrite (ppm)	2023	Yes	1.0	1.0	<0.2	NA	Runoff from fertilizer use; industrial or domestic wastewater discharges; erosion of natural deposits.					
Nitrate (ppm)	2023	Yes	10	10	5.47	4.53 to 5.47	Runoff from fertilizer use; industrial or domestic wastewater discharges; erosion of natural deposits.					
Gross Alpha (pCi/L)	2023	Yes	0	15	<3.00	NA	Radioactive decay of natural deposits					
Radium - 228 (pCi/L)	2023	Yes	0	5	<1.00	NA	Radioactive decay of natural deposits					

	REGULATED SUBSTANCE - Collected at the Burr - Treatment Plant											
Substance (with units)	Year Sampled	Compliance Achieved	MCLG	MCL	Highest Compliance Result	Range Detected	Typical Source					
Barium (ppm)	2023	Yes	2.0	2.0	0.78	NA	Discharge of drilling wastes; discharge from metal refineries; erosion of natural deposits.					
Nitrite (ppm)	2023	Yes	1.0	1.0	<0.2	NA	Runoff from fertilizer use; industrial or domestic wastewater discharges; erosion of natural deposits.					
Nitrate (ppm)	2023	Yes	10	10	4.31	ND to 4.31	Runoff from fertilizer use; industrial or domestic wastewater discharges; erosion of natural deposits.					
Gross Alpha (pCi/L)	2023	Yes	0	15	<3.00	NA	Radioactive decay of natural deposits					
Radium - 228 (pCi/L)	2023	Yes	0	5	<1.00	NA	Radioactive decay of natural deposits					

	REGULATED SUBSTANCE - Collected at the Shenandoah Junction - Treatment Plant											
Substance (with units)	Year Sampled	Compliance Achieved	MCLG	MCL	Highest Compliance Result	Range Detected	Typical Source					
Barium (ppm)	2023	Yes	2.0	2.0	<0.34	NA	Discharge of drilling wastes; discharge from metal refineries; erosion of natural deposits.					
Nitrite (ppm)	2023	Yes	1.0	1.0	<0.20	NA	Runoff from fertilizer use; industrial or domestic wastewater discharges; erosion of natural deposits.					
Nitrate (ppm)	2023	Yes	10	10	7.20	6.79 to 7.20	Runoff from fertilizer use; industrial or domestic wastewater discharges; erosion of natural deposits.					
Gross Alpha (pCi/L)	2023	Yes	0	15	<3.00	NA	Radioactive decay of natural deposits					
Radium - 228 (pCi/L)	2023	Yes	0	5	<1.00	NA	Radioactive decay of natural deposits					

	REGULATED SUBSTANCE - Collected at the Woodland - Treatment Plant											
Substance (with units)	Year Sampled	Compliance Achieved	MCLG	MCL	Highest Compliance Result	Range Detected	Typical Source					
Barium (ppm)	2023	Yes	2.0	2.0	<0.34	NA	Discharge of drilling wastes; discharge from metal refineries; erosion of natural deposits.					
Nitrite (ppm)	2023	Yes	1.0	1.0	<0.20	NA	Runoff from fertilizer use; industrial or domestic wastewater discharges; erosion of natural deposits.					
Nitrate (ppm)	2023	Yes	10	10	1.39	ND to 1.39	Runoff from fertilizer use; industrial or domestic wastewater discharges; erosion of natural deposits.					
Gross Alpha (pCi/L)	2023	Yes	0	15	<3.00	NA	Radioactive decay of natural deposits					
Radium - 228 (pCi/L)	2023	Yes	0	5	<1.00	NA	Radioactive decay of natural deposits					

	REGULATED SUBSTANCE - Collected at the Border - Treatment Plant											
Substance (with units)	Year Sampled	Compliance Achieved	MCLG	MCL	Highest Compliance Result	Range Detected	Typical Source					
Barium (ppm)	2023	Yes	2.0	2.0	0.76	NA	Discharge of drilling wastes; discharge from metal refineries; erosion of natural deposits.					
Nitrite (ppm)	2023	Yes	1.0	1.0	<0.20	NA	Runoff from fertilizer use; industrial or domestic wastewater discharges; erosion of natural deposits.					
Nitrate (ppm)	2023	Yes	10	10	4.40	ND to 4.40	Runoff from fertilizer use; industrial or domestic wastewater discharges; erosion of natural deposits.					
Gross Alpha (pCi/L)	2023	Yes	0	15	<3.00	NA	Radioactive decay of natural deposits					
Radium - 228 (pCi/L)	2023	Yes	0	5	<1.00	NA	Radioactive decay of natural deposits					

	OTHER SUBSTANCES OF INTEREST - Collected at the Walnut Grove - Treatment Plant											
Substance (with units)	Year Sampled	Compliance Achieved	MCLG	Limit ¹	Highest Result	Range Detected	Comments					
Nickel (ppb)	2023	NA	NA	NA	13	NA	Industrial sources such as metal reclamation and production of certain alloys					
Sodium (ppm) ²	2023	NA	NA	NA	1.6	NA	Element that occurs naturally in water and soil; road salt; water softeners					

2 - For healthy individuals the sodium intake from water is not important because a much greater intake of sodium takes place from salt in the diet. However, sodium levels above the recommended upper limit may be of concern to individuals on a sodium restricted diet.

V	

	OTHER SUBSTANCES OF INTEREST - Collected at the Ambrose - Treatment Plant										
Substance (with units)	Year Sampled	Compliance Achieved	MCLG	Limit ¹	Highest Result	Range Detected	Comments				
Nickel (ppb)	2023	NA	NA	NA	61	NA	Industrial sources such as metal reclamation and production of certain alloys				
Sodium (ppm) ²	2023	NA	NA	NA	18	NA	Element that occurs naturally in water and soil; road salt; water softeners				

	OTHER SUBSTANCES OF INTEREST - Collected at the Meadowbrook - Treatment Plant										
Substance (with units)	Year Sampled	Compliance Achieved	MCLG	Limit ¹	Highest Result	Range Detected	Comments				
Nickel (ppb)	2023	NA	NA	NA	1.3	NA	Industrial sources such as metal reclamation and production of certain alloys				
Sodium (ppm) ²	2023	NA	NA	NA	23	NA	Element that occurs naturally in water and soil; road salt; water softeners				

	OTHER SUBSTANCES OF INTEREST - Collected at the Bardane - Treatment Plant											
Substance (with units)	Year Sampled	Compliance Achieved	MCLG	Limit ¹	Highest Result	Range Detected	Comments					
Nickel (ppb)	2023	NA	NA	NA	< 0.53	NA	Industrial sources such as metal reclamation and production of certain alloys					
Sodium (ppm) ²	2023	NA	NA	NA	8.3	NA	Element that occurs naturally in water and soil; road salt; water softeners					

2 - For healthy individuals the sodium intake from water is not important because a much greater intake of sodium takes place from salt in the diet. However, sodium levels above the recommended upper limit may be of concern to individuals on a sodium restricted diet.

	OTHER SUBSTANCES OF INTEREST - Collected at the Burr - Treatment Plant											
Substance (with units)	Year Sampled	Compliance Achieved	MCLG	Limit ¹	Highest Result	Range Detected	Comments					
Nickel (ppb)	2023	NA	NA	NA	< 0.24	NA	Industrial sources such as metal reclamation and production of certain alloys					
рН	2023	NA	NA	<6.5 or 8.5>	7.3	7.0- 7.3	Acidity or basicity of water from natural sources or constituent of water treatment					
Sodium (ppm) ²	2023	NA	NA	NA	20	NA	Element that occurs naturally in water and soil; road salt; water softeners					

	OTHER SUBSTANCES OF INTEREST - Collected at the Shenandoah Junction - Treatment Plant											
Substance (with units)	Year Sampled	Compliance Achieved	MCLG	Limit ¹	Highest Result	Range Detected	Comments					
Nickel (ppb)	2023	NA	NA	NA	< 0.53	NA	Industrial sources such as metal reclamation and production of certain alloys					
Sodium (ppm) ²	2023	NA	NA	NA	180	NA	Element that occurs naturally in water and soil; road salt; water softeners					

	OTHER SUBSTANCES OF INTEREST - Collected at the Woodland - Treatment Plant											
Substance (with units)	Year Sampled	Compliance Achieved	MCLG	Limit ¹	Highest Result	Range Detected	Comments					
Nickel (ppb)	2023	NA	NA	NA	< 0.53	NA	Industrial sources such as metal reclamation and production of certain alloys					
Sodium (ppm) ²	2023	NA	NA	NA	210	NA	Element that occurs naturally in water and soil; road salt; water softeners					

2 - For healthy individuals the sodium intake from water is not important because a much greater intake of sodium takes place from salt in the diet. However, sodium levels above the recommended upper limit may be of concern to individuals on a sodium restricted diet.

	OTHER SUBSTANCES OF INTEREST - Collected at the Border - Treatment Plant											
Substance (with units)	Year Sampled	Compliance Achieved	MCLG	Limit ¹	Highest Result	Range Detected	Comments					
Nickel (ppb)	2023	NA	NA	NA	1.6	NA	Industrial sources such as metal reclamation and production of certain alloys					
Sodium (ppm)²	2023	NA	NA	NA	13	NA	Element that occurs naturally in water and soil; road salt; water softeners					

2 - For healthy individuals the sodium intake from water is not important because a much greater intake of sodium takes place from salt in the diet. However, sodium levels above the recommended upper limit may be of concern to individuals on a sodium restricted diet.

PFAS

PFAS are not regulated in West Virginia. In 2023, U.S. EPA proposed drinking water standards for six PFAS chemicals – PFOA (4 ppt), PFOS (4 ppt) and GenX, PFBS, PFNA, and PFHxS as a group using a Hazard Index of 1. For more information on the proposed PFAS drinking water standards, please visit <u>https://www.epa.gov/pfas.</u>

PFAS chemicals are unique, so two PFAS chemicals at the same level typically do not present the same risk. Therefore, you should not compare the results for one PFAS chemical against the results of another.

UNREGULATED PFAS CHEMICALS – Walnut Grove										
Parameter	Year Sampled	Average Amount Detected	Range Low-High	Proposed U.S. EPA MCL	Hazard Index Calculation	Typical Source				
Perfluorooctanoic acid (PFOA)	2023	ND	NA	4.0 ppt	N/A					
Perfluorooctanesulfonic acid (PFOS)	2023	3.1	NA	4.0 ppt	N/A					
Hexafluoropropylene oxide dimer acid (HFPO-DA) (GenX chemicals)	2023	ND	NA			Manufactured chemical(s); used in household goods for stain, grease, heat and water resistance.				
Perfluorobutanesulfonic acid (PFBS)	2023	ND	NA	1.0 ppt Hazard Index	0					
Perfluorohexane sulfonic acid (PFHxS)	2023	ND	NA	(unitless)	Ū					
Perfluorononanoic acid (PFNA)	2023	ND	NA							

UNREGULATED PFAS CHEMICALS – Ambrose									
Parameter	Year Sampled	Average Amount Detected	Range Low-High	Proposed U.S. EPA MCL	Hazard Index Calculation	Typical Source			
Perfluorooctanoic acid (PFOA)	2023	ND	NA	4.0 ppt	N/A				
Perfluorooctanesulfonic acid (PFOS)	2023	7.2	NA	4.0 ppt	N/A	Manufactured chemical(s); used in household goods for stain, grease, heat and water resistance.			
Hexafluoropropylene oxide dimer acid (HFPO-DA) (GenX chemicals)	2023	ND	NA						
Perfluorobutanesulfonic acid (PFBS)	2023	ND	NA	1.0 ppt Hazard Index	0				
Perfluorohexane sulfonic acid (PFHxS)	2023	ND	NA	(unitless)	U				
Perfluorononanoic acid (PFNA)	2023	ND	NA						

UNREGULATED PFAS CHEMICALS- Meadowbrook									
Parameter	Year Sampled	Average Amount Detected	Range Low-High	Proposed U.S. EPA MCL	Hazard Index Calculation	Typical Source			
Perfluorooctanoic acid (PFOA)	2023	ND	NA	4.0 ppt	N/A				
Perfluorooctanesulfonic acid (PFOS)	2023	ND	NA	4.0 ppt	N/A	Manufactured chemical(s); used in household goods for stain, grease, heat and water resistance.			
Hexafluoropropylene oxide dimer acid (HFPO-DA) (GenX chemicals)	2023	ND	NA						
Perfluorobutanesulfonic acid (PFBS)	2023	ND	NA	1.0 ppt Hazard Index	0				
Perfluorohexane sulfonic acid (PFHxS)	2023	ND	NA	(unitless)	0				
Perfluorononanoic acid (PFNA)	2023	ND	NA						

UNREGULATED PFAS CHEMICALS - Bardane									
Parameter	Year Sampled	Average Amount Detected	Range Low-High	Proposed U.S. EPA MCL	Hazard Index Calculation	Typical Source			
Perfluorooctanoic acid (PFOA)	2023	ND	NA	4.0 ppt	N/A				
Perfluorooctanesulfonic acid (PFOS)	2023	ND	NA	4.0 ppt	N/A				
Hexafluoropropylene oxide dimer acid (HFPO-DA) (GenX chemicals)	2023	ND	NA			Manufactured chemical(s); used in household goods for stain, grease, heat and water resistance.			
Perfluorobutanesulfonic acid (PFBS)	2023	ND	NA	1.0 ppt Hazard Index	0				
Perfluorohexane sulfonic acid (PFHxS)	2023	ND	NA	(unitless)	0				
Perfluorononanoic acid (PFNA)	2023	ND	NA						

UNREGULATED PFAS CHEMICALS - Burr									
Parameter	Year Sampled	Average Amount Detected	Range Low-High	Proposed U.S. EPA MCL	Hazard Index Calculation	Typical Source			
Perfluorooctanoic acid (PFOA)	2023	ND	NA	4.0 ppt	N/A				
Perfluorooctanesulfonic acid (PFOS)	2023	ND	NA	4.0 ppt	N/A				
Hexafluoropropylene oxide dimer acid (HFPO-DA) (GenX chemicals)	2023	ND	NA			Manufactured chemical(s); used in household goods for stain, grease, heat and water resistance.			
Perfluorobutanesulfonic acid (PFBS)	2023	8.2	NA	1.0 ppt Hazard Index	0				
Perfluorohexane sulfonic acid (PFHxS)	2023	ND	NA	(unitless)	U				
Perfluorononanoic acid (PFNA)	2023	ND	NA						

UNREGULATED PFAS CHEMICALS – Shenandoah Junction									
Parameter	Year Sampled	Average Amount Detected	Range Low-High	Proposed U.S. EPA MCL	Hazard Index Calculation	Typical Source			
Perfluorooctanoic acid (PFOA)	2023	ND	NA	4.0 ppt	N/A				
Perfluorooctanesulfonic acid (PFOS)	2023	ND	NA	4.0 ppt	N/A				
Hexafluoropropylene oxide dimer acid (HFPO-DA) (GenX chemicals)	2023	ND	NA			Manufactured chemical(s); used in household goods for stain, grease, heat and water resistance.			
Perfluorobutanesulfonic acid (PFBS)	2023	ND	NA	1.0 ppt Hazard Index	0				
Perfluorohexane sulfonic acid (PFHxS)	2023	ND	NA	(unitless)	0				
Perfluorononanoic acid (PFNA)	2023	ND	NA						

UNREGULATED PFAS CHEMICALS – Woodland									
Parameter	Year Sampled	Average Amount Detected	Range Low-High	Proposed U.S. EPA MCL	Hazard Index Calculation	Typical Source			
Perfluorooctanoic acid (PFOA)	2023	ND	NA	4.0 ppt	N/A				
Perfluorooctanesulfonic acid (PF0S)	2023	ND	NA	4.0 ppt	N/A				
Hexafluoropropylene oxide dimer acid (HFPO-DA) (GenX chemicals)	2023	ND	NA			Manufactured chemical(s); used in household goods for stain, grease, heat and water resistance.			
Perfluorobutanesulfonic acid (PFBS)	2023	ND	NA	1.0 ppt Hazard Index	0				
Perfluorohexane sulfonic acid (PFHxS)	2023	ND	NA	(unitless)	0				
Perfluorononanoic acid (PFNA)	2023	ND	NA						

UNREGULATED PFAS CHEMICALS – Border									
Parameter	Year Sampled	Average Amount Detected	Range Low-High	Proposed U.S. EPA MCL	Hazard Index Calculation	Typical Source			
Perfluorooctanoic acid (PFOA)	2023	ND	NA	4.0 ppt	N/A				
Perfluorooctanesulfonic acid (PFOS)	2023	ND	NA	4.0 ppt	N/A	Manufactured chemical(s); used in household goods for stain, grease, heat and water resistance.			
Hexafluoropropylene oxide dimer acid (HFPO-DA) (GenX chemicals)	2023	ND	NA						
Perfluorobutanesulfonic acid (PFBS)	2023	ND	NA	1.0 ppt Hazard Index	0				
Perfluorohexane sulfonic acid (PFHxS)	2023	ND	NA	(unitless)	Ū				
Perfluorononanoic acid (PFNA)	2023	ND	NA						

Tested for, but **Not Detected**

- 1.1.1-Trichloroethane .
- 1.1.2-Trichloroethane .
- 1.1-Dichloroethene •
- 1.2.4-Trichlorobenzene .
- 1,2-Dibromo-3-chloropropane .
- 1,2-Dibromoethane (EDB) .
- 1.2-Dichlorobenzene .
- 1.2-Dichloroethane
- 1,2-Dichloropropane .
- 1,4-Dichlorobenzene •
- 2,4,5-T .
- 2,4,5-TP (Silvex) .
- 2.4-DB .
- 3.5-Dichlorobenzoic Acid .
- 3-Hydroxycarbofuran
- Acifluorfen
- Alachlor .
- Aldicarb .
- Aldicarb Sulfone .
- Aldicarb Sulfoxide .
- Antimony Total .
- Arochlor-1016 •
- Arochlor-1221 .
- Arochlor-1232
- Arochlor-1242 .

- Arochlor-1248 .
- Arochlor-1254 .
- Arochlor-1260 .
- Arsenic Total .
- . Atrazine
 - Barium Total
- Bentazon .
- Benzene .

.

- Benzo(a)pyrene .
- Beryllium Total .
- Boron Total .
- Bromoform . .
- Cadmium Total
- Carbaryl (Sevin) .
- . Carbofuran
- Carbon tetrachloride .
- Chlorobenzene .
- Chromium Total .
- cis-1.2-Dichloroethene .
- Cobalt Total .
- Copper Total .
- Cyanide, Total .
- Dacthal .
- Dalapon .
- Di(2-ethylhexyl)adipate •

- Di(2-ethylhexyl)phthalate •
- Dicamba .
- Dichloroprop •
- Dinoseb .
- Diquat .
- Endothall
- Endrin .
 - Ethyl Benzene
 - Gamma-BHC (Lindane) .
- Glyphosate •
- Heptachlor .
- Heptachlor epoxide •
- Hexachlorobenzene .
- Hexachlorocyclopentadiene •
- . Lead - Total
 - Mercury Total .
 - Methiocarb •
 - Methomyl •
 - Methoxychlor .
 - Methyl tert-Butyl ether (MTBE)
 - Methylene chloride .
 - Molybdenum Total .
 - Monobromoacetic Acid .
 - .
 - Oxamyl (Vydate) •

- Pentachlorophenol .
- Perchlorate .
- Picloram .
- Potassium Total .
- Selenium Total
- Silica Total
- Silver Total
- Simazine (Princep)
- Strontium Total .
- Stvrene .
- . **Technical Chlordane**
- Tetrachloroethene (PCE)
- Thallium Total
- Toluene
- Total PCBs
- Toxaphene
- trans-1,2-Dichloroethene . Trichloroethene (TCE)
- Vanadium Total .
- Vinyl chloride .
- . Xylene (total)

- Nickel Total

Six Simple Steps to **Save Water**



Fix any leaking faucets.

One drop every 2 seconds from a leaky faucet wastes 2 gallons of water every day. That's water — and money — down the drain.



Don't let faucets run when brushing, shaving, or washing the dishes. Just turning off the water while you brush can save 200 gallons a month.



Run washing machines and dishwashers only when they are full, or select the properly-sized wash cycle for the current laundry load.

1	

Install water-saving shower heads and faucet aerators in the bathroom and kitchen (available at most home improvement stores and some supermarkets).



Don't wash your car at home. A car wash uses much less water and often recycles it, too.



Turn off automatic lawn and garden sprinklers when it's raining outside and at the end of the growing season.

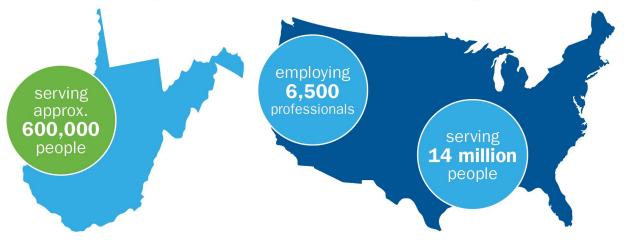
Every Drop Counts



About Us

American Water (NYSE: AWK) is the largest regulated water and wastewater utility company in the United States. With a history dating back to 1886, We Keep Life Flowing[®] by providing safe, clean, reliable and affordable drinking water and wastewater services to more than 14 million people with regulated operations in 14 states and on 18 military installations. American Water's 6,500 talented professionals leverage their significant expertise and the company's national size and scale to achieve excellent outcomes for the benefit of customers, employees, investors and other stakeholders.

West Virginia American Water, a subsidiary of American Water, is the largest investor-owned water utility in the state, providing high-quality and reliable water services to approximately 600,000 people. For more information, visit **westvirginiaamwater.com** and follow us on X, Facebook, Instagram and YouTube.



WEST VIRGINIA AMERICAN WATER FACTS AT A GLANCE

COMMUNITIES SERVED

436 communities located in 22 counties

POPULATION SERVED Approx. 600,000 people

EMPLOYEES

330 full-time

TREATMENT FACILITIES

- Seven surface water treatment plants (average daily delivery - 44 million gallons per day (MGD)
- 12 Groundwater Stations (0.5 MGD)
- Five wastewater treatment plants (average daily treatment 0.6 MGD)

SOURCE OF SUPPLY

Elk River, New River, Ohio River, West Fork River, Ada Dam, Horton Dam and Kee Dam, Regional Aquifers

MILES OF PIPELINE

4,800 miles of water and wastewater pipe

FIRE HYDRANTS 11,574

VALVES 51.844

STORAGE AND TRANSMISSION

- 218 water storage facilities (combined storage capacity 78.2 million gallons)
- 270 water booster pumping stations
- 17 wastewater lift stations

PARTNERSHIP FOR SAFE WATER AWARDS

Directors Awards presented to all seven treatment plants

How to Contact Us

If you have any questions about this report, your drinking water, or service, please contact West Virginia American Water's Customer Service Center Monday to Friday, 7 a.m. to 7 p.m. at 1-800-685-8660.



WATER INFORMATION SOURCES

West Virginia American Water www.westvirginiaamwater.com

West Virginia Department of Health and Human Resources: www.dhhr.wv.gov

West Virginia Bureau for Public Health: www.dhhr.wv.gov

West Virginia Department of Environmental Protection: www.dep.wv.gov

United States Environmental Protection Agency (USEPA): www.epa.gov/safewater

Safe Drinking Water Hotline: (800) 426-4791

Centers for Disease Control and Prevention: <u>www.cdc.gov</u>

American Water Works Association: www.awwa.org

Water Quality Association: www.wqa.org

National Library of Medicine/National Institute of Health: www.nlm.nih.gov/medlineplus/drinkingwater.html This report contains important information about your drinking water. Translate it, or speak with someone who understands it at 1-800-685-8660.

This report contains important information about your drinking water. Translate it, or speak with someone who understands it at 1-800-685-8660.

Este informe contiene información muy importante sobre su agua potable. Tradúzcalo o hable con alguien que lo entienda bien al 1-800-685-8660.

Ntawm no yog ib co lus qhia tseem ceeb heev txog koj cov dej seb huv npaum li cas. Yog tias koj xav tau kev pab txhais cov lus qhia no, thov hu rau peb ntawm 1-800-685-8660.

這是關於您的水質的十分重要的資訊。如果您需要幫助翻譯此資訊 請致電 **1-800-685-8660**與我們聯繫。

आपके पानी की गुणवत्ता के बारे में यह बहुत महत्वपूर्ण सूचना है। यदि इस सूचना के अनुवाद के लिए आपको सहायता की जरूरत हो, तो कृपया **1-800-685-8660** र हमें काल करें।

Это очень важная информация о качестве Вашей воды. Если Вам требуется перевод этой информации, позвоните нам по телефону 1-800-685-8660.

Ito ay isang napakahalagang impormasyon tungkol sa kalidad ng iyong tubig. Kung iyong kailangan ng tulong sa pagsalin ng impormasyon na ito, mangyaring tumawag sa amin sa 1-800-685-8660.

Đây là thông tin rất quan trọng về chất lượng nước của quý vị. Nếu quý vị cần thông dịch thông tin này, xin gọi chúng tôi theo số 1-800-685-8660.